



Table of Contents

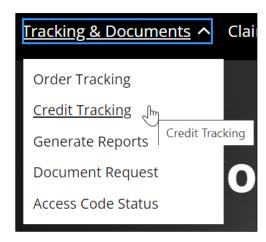
Tracking Credits	
Overview	
View your credit memos	
Shipment details for physical products	

Overview

This OASIS (Order and Shipment Information System) Tracking Credit User Guide documents how to search for and display credit memos for products on the OASIS website. Refer to the sections below for more information.

View your credit memos

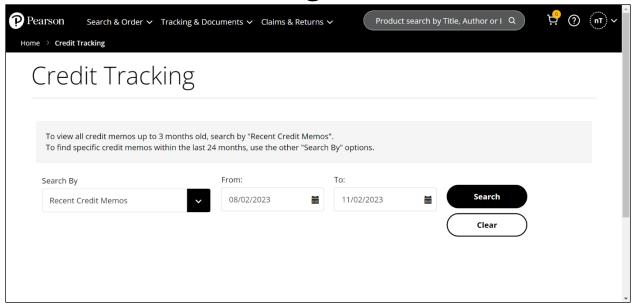
1. Click Tracking & Documents.



2. Select Credit Tracking.







- 3. By default, the Credit Tracking page displays your credit memos for the last 30 days. To filter your data, perform Steps 3 through 6. Otherwise, if you accept the default of the last 30 days with no filtering proceed to Step 6.
- 4. From the **Search By** dropdown select one of the following:
 - Recent Credit Memos
 - Claim/Chargeback Number
 - Credit Memo
 - Containing ISBN
 - · Referencing Invoice Number
- 5. Depending on the option you selected above the required and optional fields will vary. See the table below for more information.

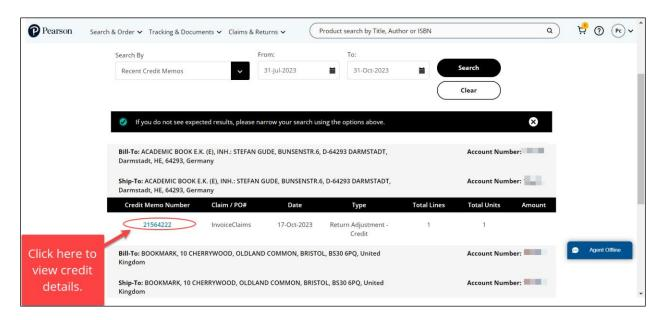
Note: You cannot configure a date range that starts more than 30 days ago.

Search By	Required Field	Optional Field(s)
Recent Credit Memos	None	From and To dates
Claim/Chargeback Number	Claim/Chargeback Number	Containing ISBN
Credit Memo	Credit Memo	Containing ISBN
Containing ISBN	Containing ISBN	From and To dates
Referencing Invoice	Referencing Invoice	From and To dates
Number	Number	

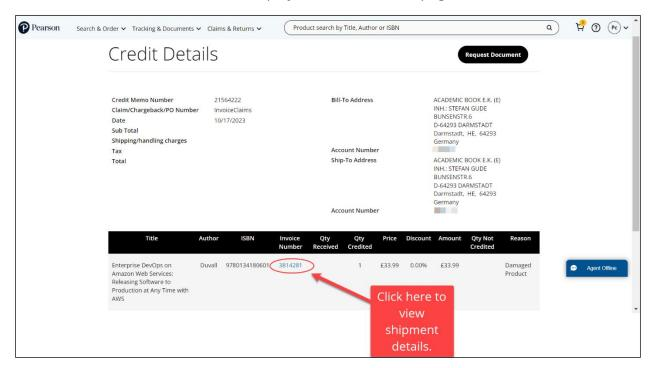




6. Click Search.



Click the Credit Memo Number to display the Credit Details page.



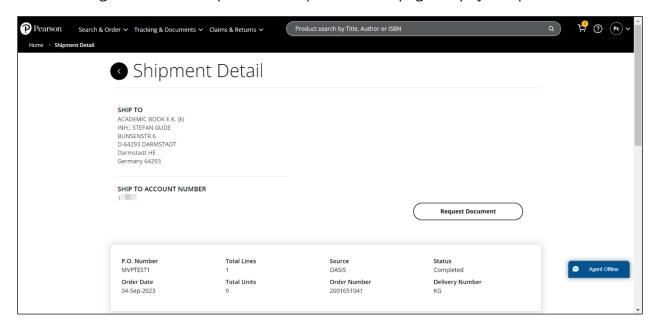
Click the Invoice Number to display the Shipment Detail page. See the <u>Shipment details for physical products</u> below for more information.





Shipment details for physical products

The following shows an example of the Shipment Detail page for physical products.



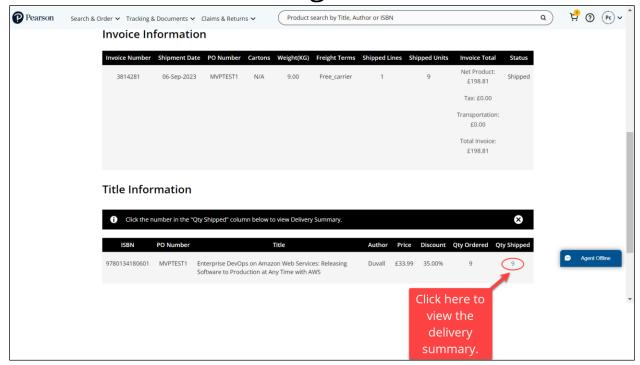
On this page you can click the following buttons:

• **Request Document**, which will open the OASIS Document Request page. See the <u>Retrieving Documents</u> user guide for more information.

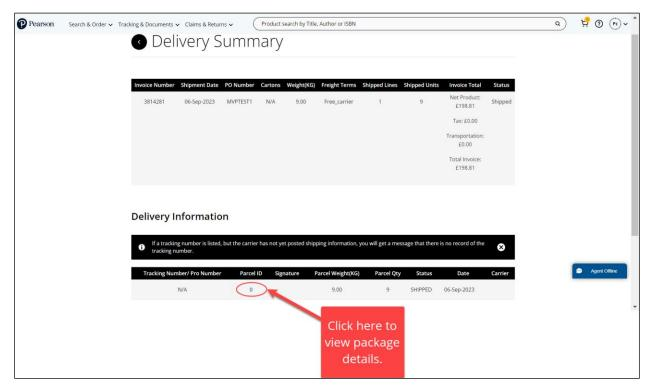
This page also displays invoice and title information for the shipment.







Click the Qty Shipped number to display the Delivery Summary page.







Click the Parcel ID to display the Package Detail page.

